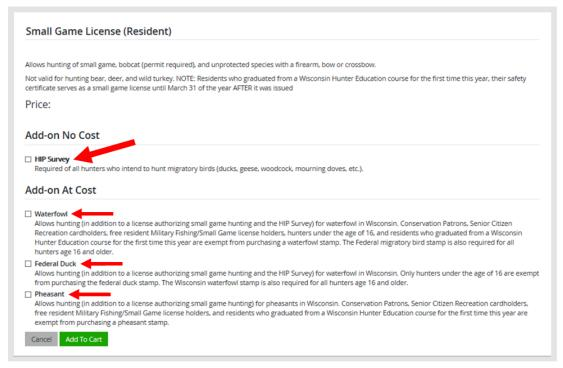
Small Game License

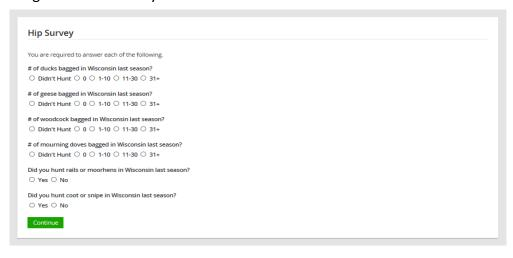
• **Customer Catalog.** Select the Hunt/Trap tab. Select the <u>Small Game License</u> from the Product list.



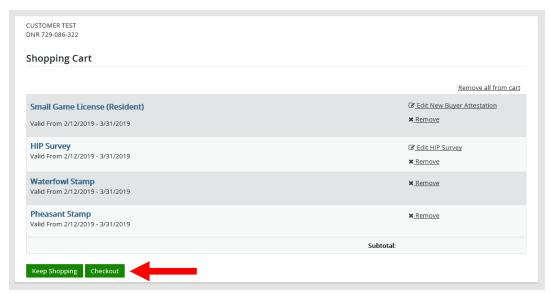
- **License add-ons.** The next screen shows the license selected, the price, and the option for add-ons:
 - HIP Survey is required if the customer plans on hunting any migratory game birds (ducks, geese, woodcock, rails, moorhens, coots or snipe).
 - Ask if the customer needs any of the stamp approvals (State <u>Waterfowl stamp</u>, <u>Federal Duck stamp</u>, or <u>State Pheasant stamp</u>). Check the appropriate boxes and Add to Cart.



• **HIP Certification.** If HIP certification was selected, you will be asked a series of survey questions that the customer must answer. This info is used to calculate harvest from the previous year and help determine the regulations for next year.



• **Shopping Cart.** Once in the shopping cart, review the contents with the customer to make sure the correct items were selected. Select Checkout to continue



• **Printing.** The small game license prints out one license document. Stamp privileges are included.



Small Game License:

The license document shows the customer paid for the hunting privilege. The hunter must carry this license document as proof of license. Stamp privileges are printed on the license document as well